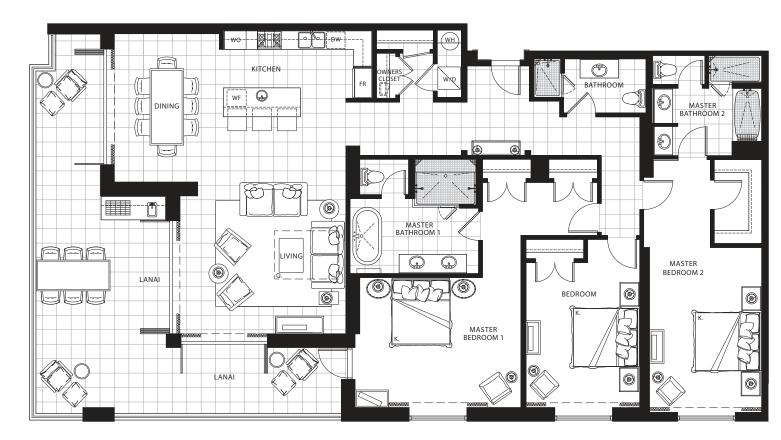




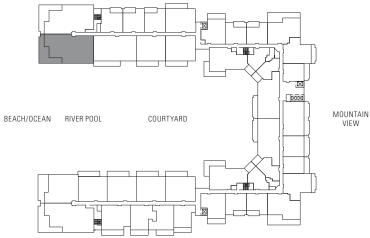
THREE BEDROOM Plan D2 L-R 2,280 sq. ft. Interior

1,430 sq. ft. Lanai^{*} Residence: 151

* Includes landscaped lanai area (not shown)

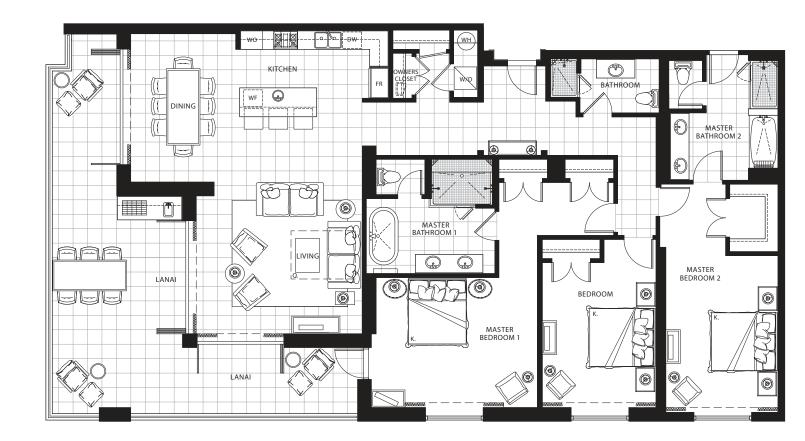




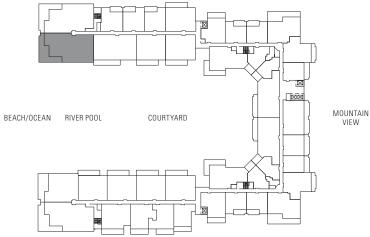










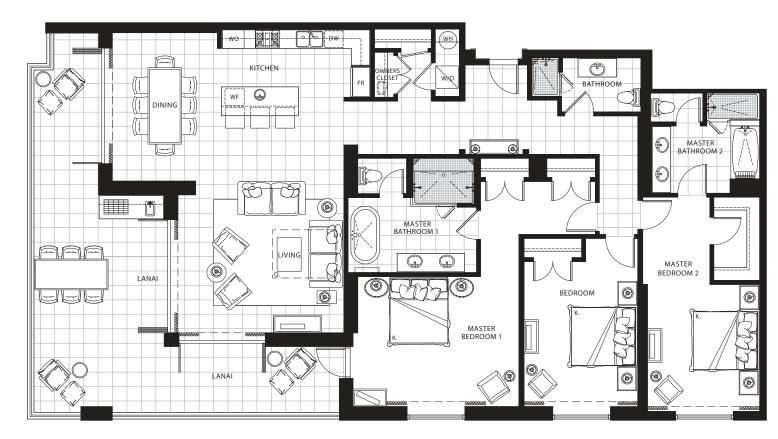




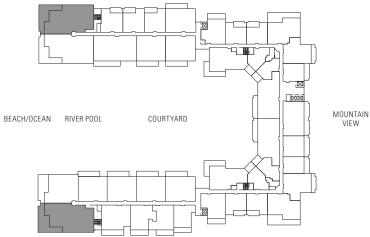
THREE BEDROOM Plan Dza L-R

2,230 sq. ft. Interior Residence: 102 1,310 sq. ft. Lanai^{*} Residence: 150 1,360 sq. ft. Lanai^{*}

*Includes landscaped lanai area (not shown)





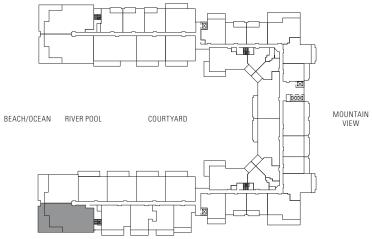


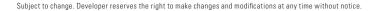










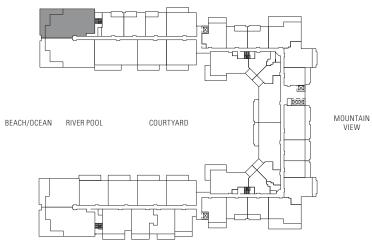














THREE BEDROOM Plan D3-R 1,930 sq. ft. Interior 270 sq. ft. Lanai Residences: 149, 249, 349, 449, 549, 649, 749

N

* Lanai area larger than noted



LANAI

BEACH/OCEAN RIVER POOL COURTYARD

Subject to change. Developer reserves the right to make changes and modifications at any time without notice.



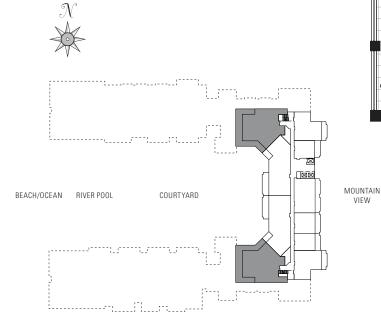
0

0

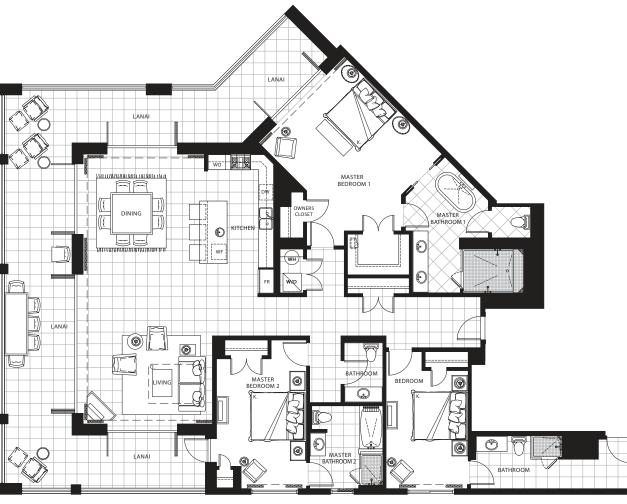




THREE BEDROOM Plan D5-R 2,380 sq. ft. Interior 890 sq. ft. Lanai Suite: 1019, 1033

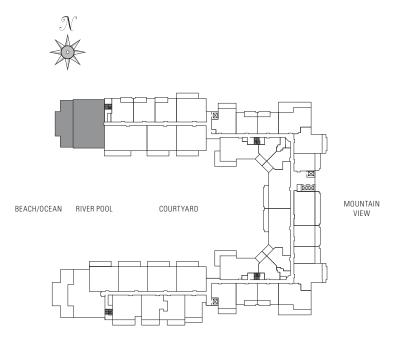


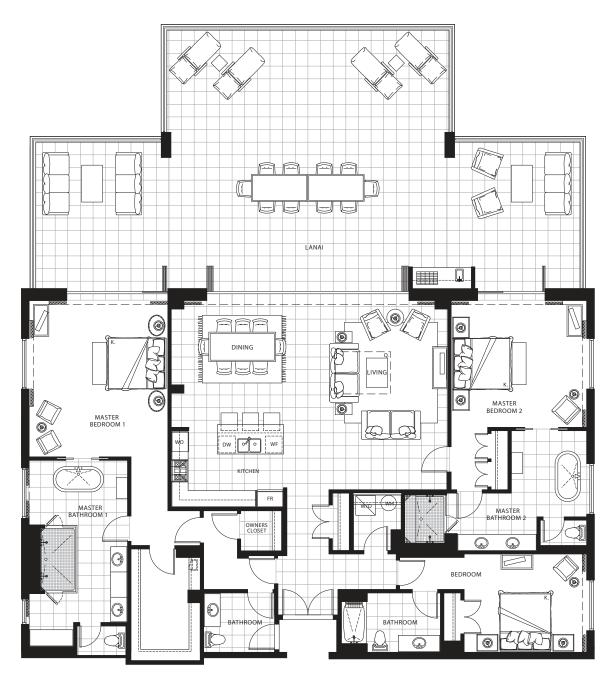
Subject to change. Developer reserves the right to make changes and modifications at any time without notice.



HONUA KAI KONEA ENCLAVE









THREE BEDROOM Plan E1a-R 2,770 sq. ft. Interior 905 sq. ft. Lanai Residence: 751

